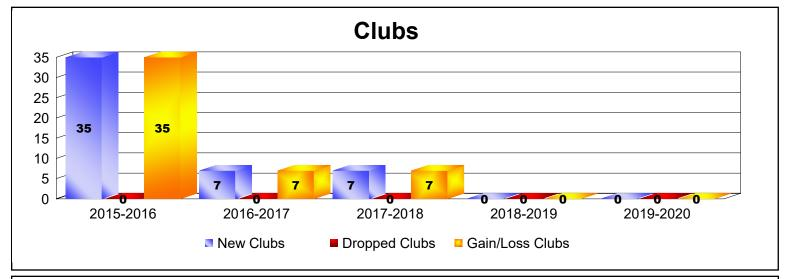
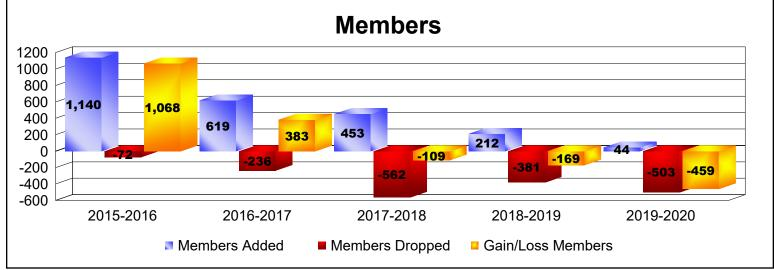
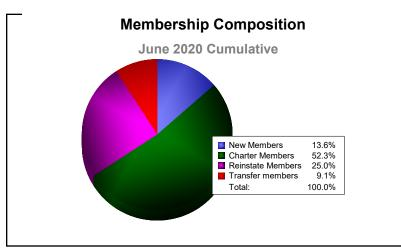
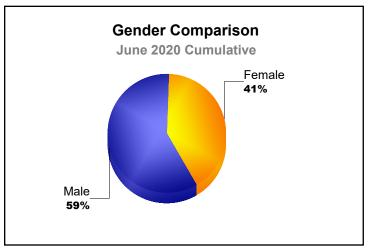
District 393 As of June 2020 Cumulative

Year	New Clubs	Dropped Clubs	Gain/ Loss Clubs	New Members	Charter Members	Reinstate Members	Transfer Members	Total Member Added	Total Members Dropped	Gain/ Loss Members
2015-2016	35	0	35	51	1089	0	0	1140	-72	1068
2016-2017	7	0	7	383	225	0	11	619	-236	383
2017-2018	7	0	7	209	230	6	8	453	-562	-109
2018-2019	0	0	0	178	27	3	4	212	-381	-169
2019-2020	0	0	0	6	23	11	4	44	-503	-459
Average	10	0	10	165	319	4	5	494	-351	143









MBR0065 Page 1 of 1 7/7/2020 3:46:30AM